



















**DELAMAR GREENWICH HARBOR HOTEL** 

















Railroad Avenue Elevation







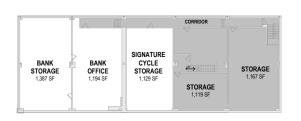
Floor & Site Plans

Greenwich Avenue

#### Metro-North Railroad ANCHOR RESTAURANT 4,989 SF FOOD RETAIL 1.953 SF SIGNATURE CYCLES 1,442 SF 2,126 SF RETAIL 4 1,295 SF **RETAIL 5** 2,058 SF CITIBANK 3.202 SF RETAIL 1 **RETAIL 3** 1.357 SF RETAIL 6 1,714 SF RETAIL 7 TRAIN STATION LOBBY

Railroad Avenue

STORAGE STORAGE 1,383 SF 1,380 SF 1,386 SF



LOWER LEVEL

STREET LEVEL























Dining | Retail

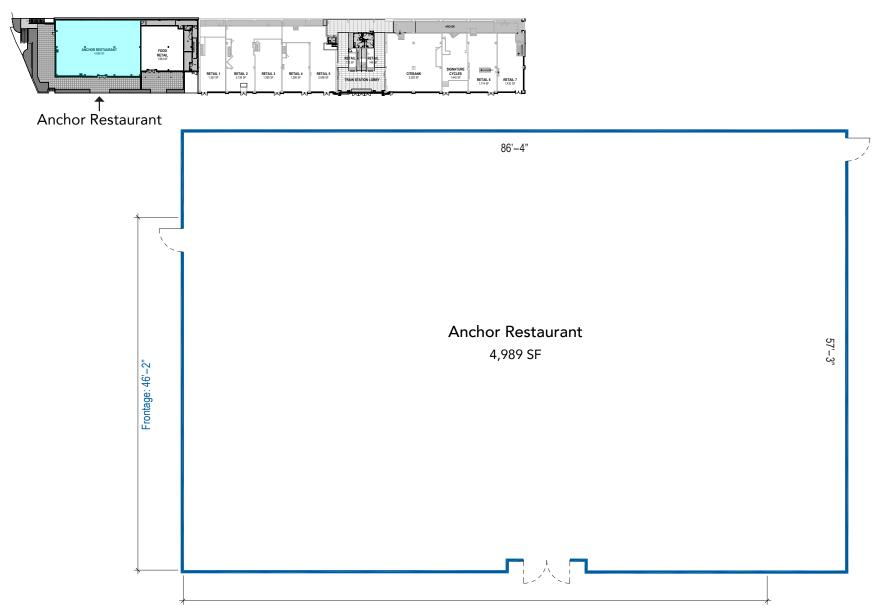




### FOR LEASING INFORMATION



### Dining / Anchor Restaurant Floor Plan









### FOR LEASING INFORMATION





NORTH ELEVATION (RAILROAD AVENUE)



EAST ELEVATION (STEAMBOAT ROAD)















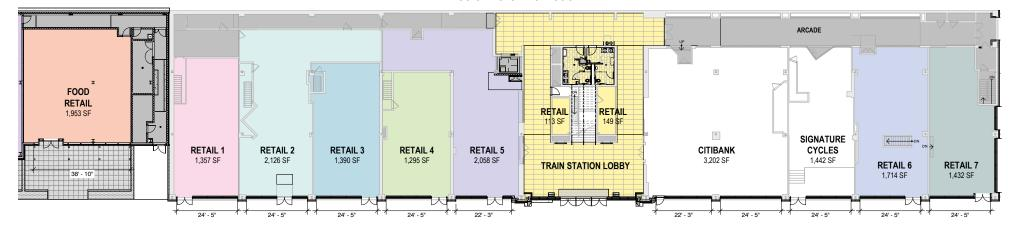





## Shopping / Retail Floor Plans

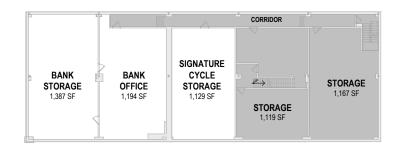


### Metro-North Railroad



Railroad Avenue STREET LEVEL





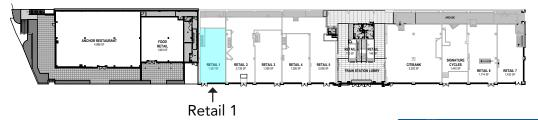
LOWER LEVEL



#### FOR LEASING INFORMATION



# Shopping / Retail 1 Floor Plan





### FOR LEASING INFORMATION





### FLEXIBLE STOREFRONT DESIGN PER MASTERPLAN GUIDELINE





### FOR LEASING INFORMATION



















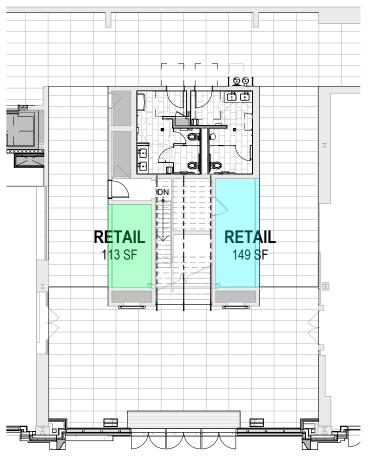


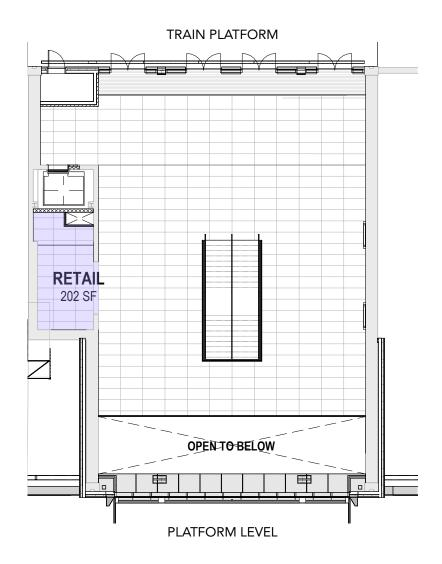












FIRST FLOOR AT RAILROAD AVENUE















# Join our Premier Retail Collection!

## Contact: Joyce Storm, Storm Partners, LLC

212 702-7073 | joyce@nystorm.net







All plans and renderings by Beyer Blinder Belle Architects & Planners